

## **Evidence Plan**

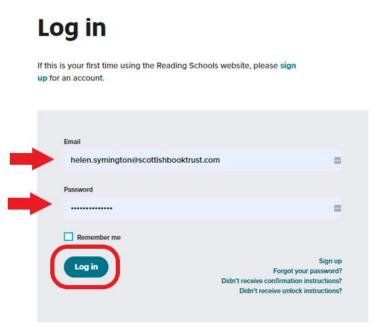
## How to fill in and submit your Reading Schools evidence plan.

- Go to the Reading Schools website
- Click on the 'Log in' link in the top right corner of the screen



 Fill in your Email address and password, then click on the Log in button at the bottom left of the page





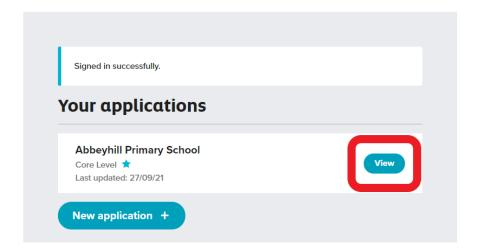
Click on 'View' to see your school application

## **Welcome Helen Symington**

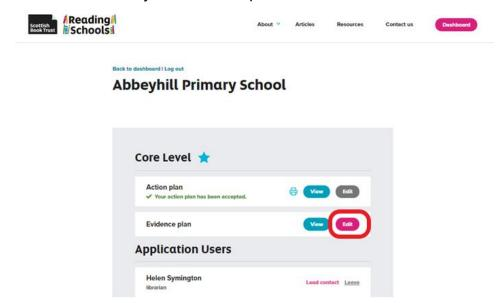
Your dashboard is where you can start a new Reading Schools application or access any previous applications.

You can be a contact and work on more than one school's Reading School application at the same time.

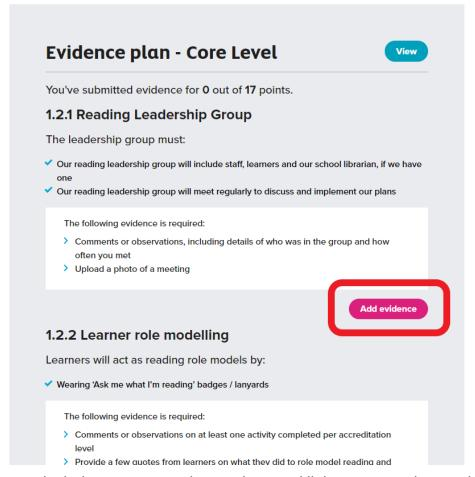
If you have saved or submitted an application for a Reading School, you will find this in the 'Your applications' section.



Click 'Edit' beside your Evidence plan



You fill in evidence for each section of the framework by clicking on 'Add evidence'



Evidence can include comments, observations and links, quotes, photos, documents or videos. Click on 'Add . . .' for each section to add evidence. We recommend that you include quotes from pupils and teachers and photos where possible