Creating a book trailer with Into Film Scotland

Thank you for joining us. The webinar will begin shortly.





Today's session

Joining us today:

- Liam McCallum, Reading Schools Project Manager
- Avronne Edwards, Into Film Scotland
- Jonathan Charles, Into Film Scotland

Session outline:

- Introduction: Using book trailers with Reading Schools, the framework links and resources
- Watching exemplar trailers and discussing them
- Planning a book trailer
- Constructing and editing trailers
- Assessing book trailers
- Questions





Using book trailers with Reading Schools

Key area 1.2.2: Learner Role Modelling

Learners visibly sharing reading with each other, peers supporting each other to develop their reading identities, peers sharing reading recommendations.

Key area 2.2.2: Interdisciplinary Book Projects

Ensuring that readers are able to **respond to books** in creative and cross-curricular ways, and **demonstrating** to learners that reading for pleasure is relevant and useful outside of literacy / English.

Key area 2.3.4: Opportunities for learners to respond to what they're reading

Allowing learners to **express and share** what they think about their reading and **creative expression** of individual reading identities.



Resources



www.readingschools.scot/resources

- 'Webinar short' and accompanying key area resource

www.scottishbooktrust.com/learning-resources

- Book reviews and trailers on film
- Creating your own stop-motion animation







with

Into Film Scotland's

Avronne Edwards and Jonathan Charles







TRAINING

Creating a Book Trailer

intofilm.org

Tuesday 29th April 2025







to Film is a trading name of Film Nation UK. egistered charity no. 1154030. Into Film 2023. All rights reserved.











What we do at Into Film

Stats from 2013-2022

30,000 young people engaged with in-school industry visits

More than 60,000 educators trained

Over **1.2 million** teaching resources downloaded

44,000 students engaged in practical filmmaking activity













Into Film across the UK

OUR PARTNERS

BFI (British Film Institute)

Bradford Media Literacy Project

Northern Ireland Creative Learning Centres

Subject associations

Our network of CPD practitioners.




Outcomes for today

Aims

- To explore how trailers persuade people
- Plan and film a persuasive book trailer

Outcomes

 To feel more confident in creating a book trailer with your class.







Book trailers





DISCUSSION

How do authors and publishers get people interested in reading their books?

How do filmmakers encourage people to watch their films?









What is a book trailer?

- A short video teaser about a book
- Grabs the reader's attention
- 30-90 seconds long
- Has imagery
- Has audio
- Has a call to action at the end





Watch the following trailer

- 1. What information does the trailer give you about the:
 - · camera?
 - colour?
 - character?
 - story?
 - setting?
 - sound?
- Would you want to see this film in the cinema?Give reasons for your answer







TRAILER

Paddington 2

© Studio Canal (2017) All rights reserved.

This clip is provided under the fair dealing provisions of the Copyright and Patents Act 1988 for the purpose of criticism and review only.

Into Film 2023. All rights reserve





JOIN THE ADVENTURE IN CINEMAS NOVEMBER 10

TRAILER

Paddington 2

© Studio Canal (2017) All rights reserved.


This clip is provided under the fair dealing provisions of the Copyright and Patents Act 1988 for the purpose of criticism and review only.

© Into Film 2023. All rights reserve



Watch the trailer again

- How is the trailer structured to encourage you to want to see the film?
- Fill in what you see and hear in the middle column on the Film trailer structure activity sheet
- What changes would have to be made to produce a book trailer?









YOUTH-MADE TRAILER

Book trailer example

© Into Film (2020) All rights reserved.

This clip is provided under the fair dealing provisions of the Copyright and Patents Act 1988 for the purpose of criticism and review only.

Into Film 2023. All rights reserve






Planning your book trailer

Fill in the 'ideas for your own book trailer' column on your copy of the **Film trailer** structure activity sheet.

You can also create a storyboard to remind you of your shots when you film your trailer.



Storyboard template










Camera shot types



Extreme long/ wide shot



Long shot



Mid shot



Close-up



Extreme close-up



Extreme long/wide shot

Often used at the start of a sequence to establish where action is taking place.

Shows the main character in context.








Long shot

Shows the full length of the body from the feet to the top of head.

Used to show a character in relation to their surroundings.








Mid shot

Shows the character from the waist to the top of the head.

Used for facial expressions and showing a character in relation to their surroundings.





Close-up

Shows the character from the shoulders to the top of the head.

Used for capturing a character's facial expressions.







Extreme close-up

Where an object, item or body part fills the screen – good for heightening emotion.







Creating your book trailer

- Think about the book you want to make a trailer about
- Once you have your storyboard/ camera shot sheet, get students into small groups.
- Use iPads/tablets or cameras
- Allow them enough time to get all the shots they need
- Think about sound and adding sound





Editing your book trailer

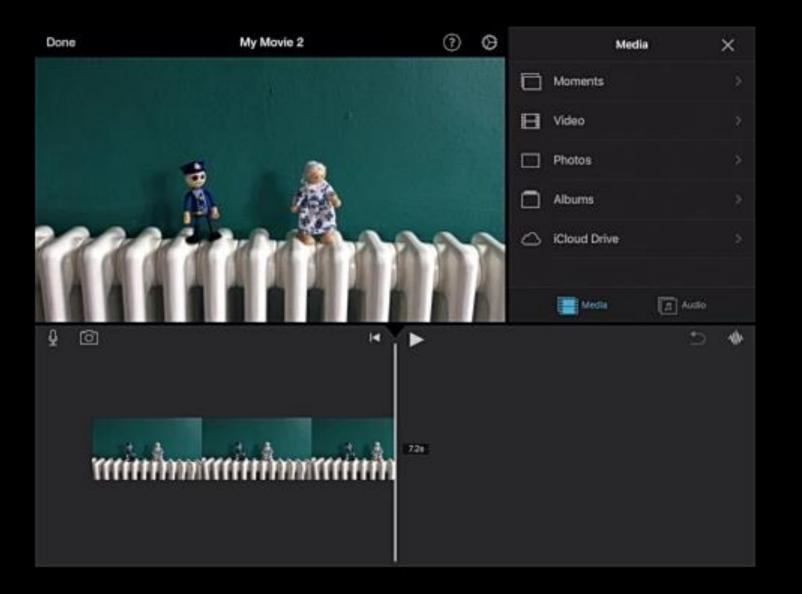
Use free apps like iMovie (Apple) and InShot (Android) to:

- Select your clips
- Trim clips
- Re-arrange clips
- Add audio
- Add titles text
- Add sound effects
- Transitions
- Filters









VIDEO

Editing with iMovie

© Into Film (2020) All rights reserved.

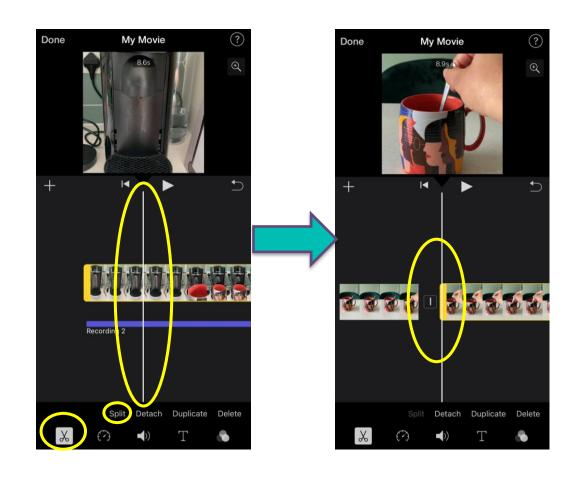
This clip is provided under the fair dealing provisions of the Copyright and Patents Act 1988 for the purpose of criticism and review only.


© Into Film 2023. All rights reserve




Trim, cut and split your clips


iMovie







Trim, cut and split your clips







Trim, Cut and split your clips





Trim, cut and Split your clips

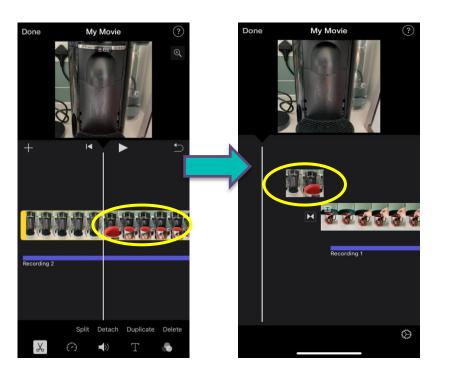





Re-arrange clips



iMovie



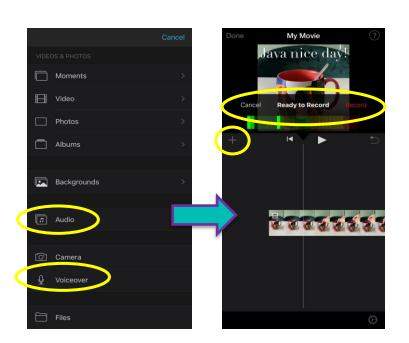




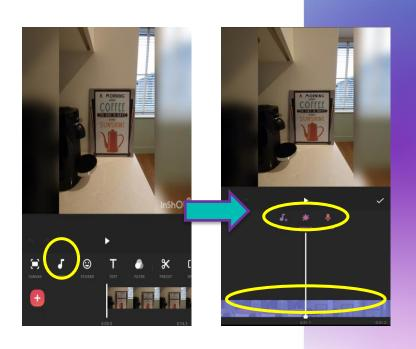
Adding extra sounds

You can add a range of sounds to enhance your film, such as soundtrack, dialogue, sound effects or Foley sounds.

InShot



iMovie



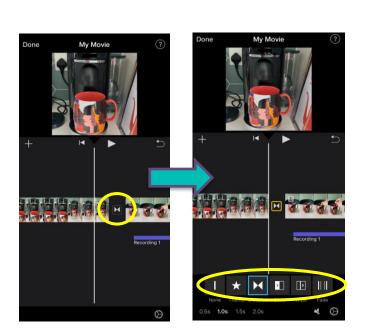





Add transitions between clips

You can improve the 'flow' and make your film appear more seamless is by adding transitions between shots.

InShot



iMovie



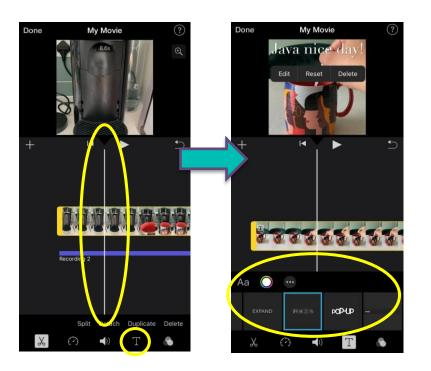




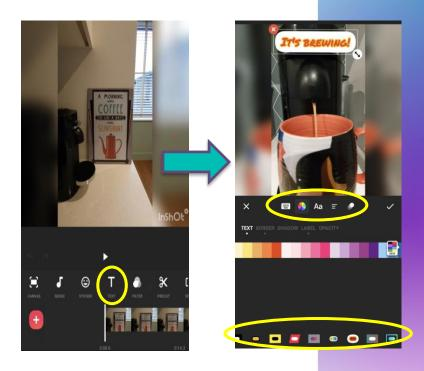
Add titles and text



iMovie



InShot





Editing

Headline editing notes:

- Select your clips
- Trim clips
- Re-arrange clips







Looking ahead

- What have you taken away from today's session?
- What has been most useful?
- What might you try out first?
- What might you need to adapt?







Into Film+



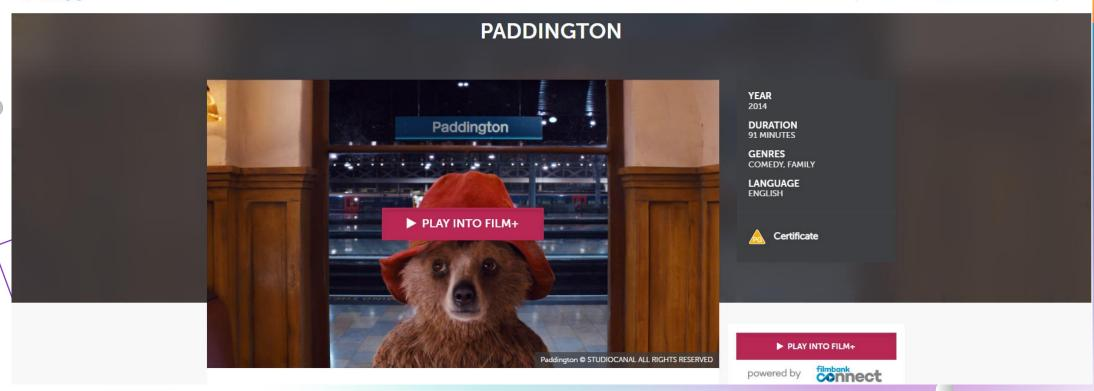


Films Clubs Training Resources Events Competitions News&Views



CREATE AN ACCOUNT

Q



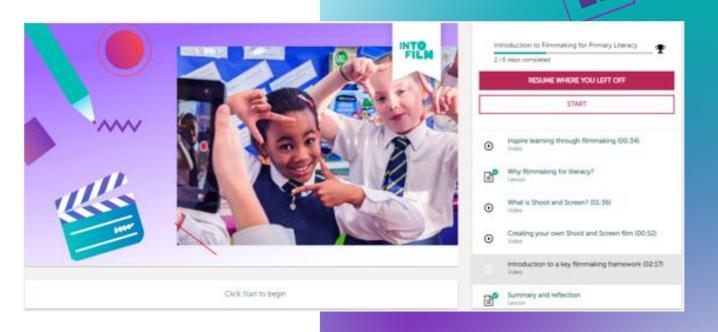


Want to learn more?

Explore the free courses available on our online learning platform.

Learn more about using film and filmmaking for learning and engage with educators from across the UK.

Link to our Filmmaking Hub for educators:









Filmmaking competitions

Our filmmaking competitions are open to young people across the UK aged 5-19.

- Film of the Month: Rewards films of any genre, exploring any theme.
- Curricular Film of the Month: Celebrates films created specifically to support curriculum learning.
- Into Film Awards: Showcases and rewards the best in youth school and community filmmaking at an annual event.









Careers in Film

Are your students interested in a career in the screen industries?

Visit our Careers in Film hub!

It was great to see Laura in action on set in the animation. The session was so well structured, and we were delighted to have had many questions answered.'

- Teacher, Hillside school Aberdeenshire







More from Into Film

www.intofilm.org/resources

www.intofilm.org/training

Social Media

Facebook: Into Film

Twitter: @intofilm_edu









More from Into Film

Contact your region:

Frederick Leo or Nicola Kettlewood edinburgh@intofilm.org

Other training we provide:

Mindfulness

Animation

Literacy

Careers in Film









Thank you

We hope you enjoyed this session.

Before you go, we'd be grateful if you could complete a short survey to share your feedback.



https://intofilm.tfaforms.net/4972896







Upcoming Reading Schools support and other opportunities

- Reading Schools 'Start and Spark' sessions (4.30-5.30pm):
 - Wednesday 7 May (Collaboration)
- Book Discovery: Climate Action (Secondary) Wednesday 14 May, 4–5pm
- Vlogging and Vox Pops with Into Film Tuesday 20 May, 4.15–5.30pm
- Shared Practice: Achieved gold? what next? how to stay shiny!
 - Wednesday 28 May, 4.00-5.30pm
- Book Discovery: Scottish Picks (Primary) Thursday 29 May, 4–5pm
- Schools Network Microsoft Teams



Any questions..?

Pop them in the chat or unmute and speak with us!





Thank you

edinburgh@intofilm.org
liam.mccallum@scottishbooktrust.com
readingschools@scottishbooktrust.com



